64 51 520 Removing and installing/replacing expansion valve (Z3 roadster, Z3 coupé)

Air conditioner drained, refer to 64 50 009

Unfasten screws and remove pipes.


Installation: Replace O-rings


Unscrew holder (1). Unfasten screw (2) and slide pipes upwards with pressure plate Installation:


Replace O-rings

Loosen screws and take off cover.









Unfasten screws and remove expansion valve.

Installation:

Replace O-rings

After installation evacuate, fill and check air-conditioning system for leaks.